

www.braintree.gov.uk/housing/housing-statnav

Key Housing Needs Statistics

Silver End

Snapshot: October 2024 To be read in conjunction with the 'Guide to Key Housing Needs Statistics - Larger villages'

For all sources, more detailed housing needs data and a full guide to how to read this data, please visit the Housing StatNav website.





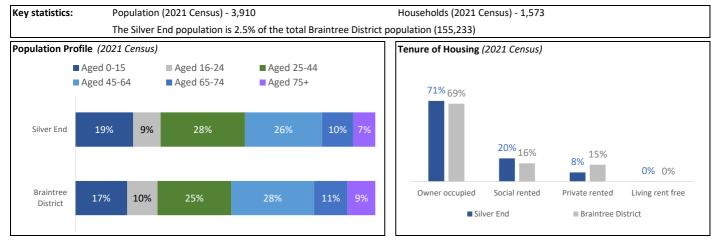


Key Housing Needs Statistics

Snapshot: October 2024

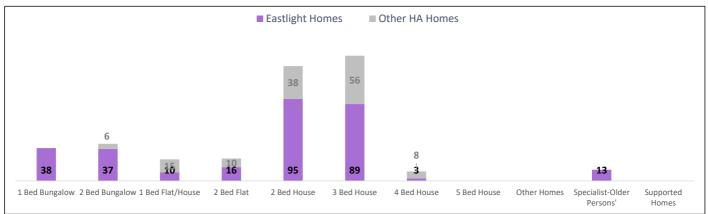


Silver End



Housing Association homes to rent in Silver End

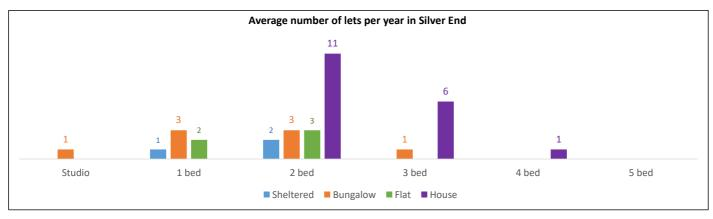
There were 434 Housing Association homes to rent in Silver End as at October 2024.



Bung	ungalows Flats		Flats		Houses			Specialist -				
1 bed	2 bed	1 bed	2 bed	3 bed	2 bed	3 bed	4 bed	5 bed	older Suppor persons'	Supported	d Other	TOTAL
38	43	25	26	0	133	145	11	0	13	0	0	434

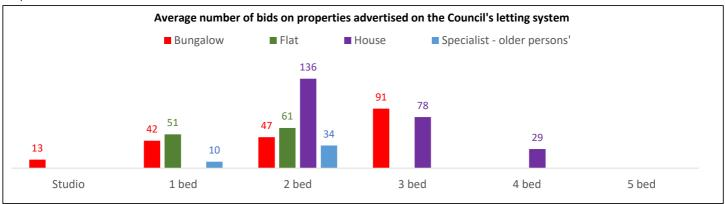
Lettings history in Silver End

Number of lets per year of rented housing association homes (average from May 2009 to September 2024):



Number of bids per property in Silver End

The average number of bids made for each property type which became available on the Council's lettings system between May 2009 and September 2024:



Applicants waiting for a housing association home to rent

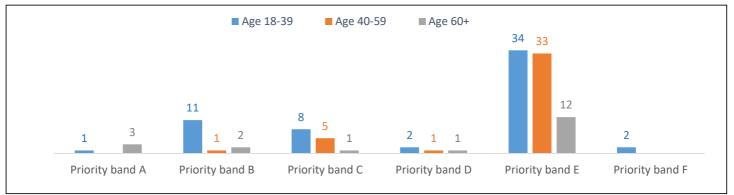
There were 64 households registered on Braintree District Council's system (Gateway to HomeChoice) waiting for housing association homes (households with a current address in the village as at October 2024):

Priority band A	Priority band B	Priority band C	Other bands D to F	
3 Applicants	6 Applicants	8 Applicants	47 Applicants	

For more information about the priority 'bands' (A to F) for housing applications, please see the guide to the data.

Applicants in Silver End and surrounding villages

There were 117 households registered for housing association homes with a current address in Silver End and surrounding villages (White Notley, Cressing, Rivenhall and Bradwell) at October 2024. These are broken down into the priority 'bands' A to F:



Priority band A	Priority band B	Priority band C	Other bands D to F
4	14	14	85

The property size (number of bedrooms) needed by all applicants:

	1 bed	2 bed	3 bed	4 bed	5+ bed	Total
Age 18-39	11	26	18	3		58
Age 40-59	18	11	11			40
Age 60+	14	4	1			19
Total	43	41	30	3	0	117
	1 bed	2 bed	3 bed	4 bed	5+ bed	Total
Priority band A	2	1	1			4
Priority band B	1		12	1		14
Priority band C	8	4	2			14
Other bands D to F	32	36	15	2		85
Total	43	41	30	3	0	117