

### www.braintree.gov.uk/housing/housing-statnav

# **Key Housing Needs Statistics**

## Rayne

Snapshot: October 2024 To be read in conjunction with the 'Guide to Key Housing Needs Statistics - Larger villages'

For all sources, more detailed housing needs data and a full guide to how to read this data, please visit the Housing StatNav website.





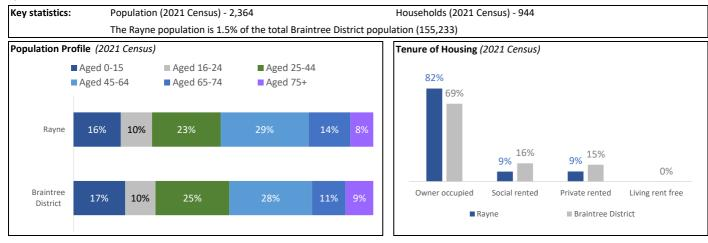


## **Key Housing Needs Statistics**

Snapshot: October 2024

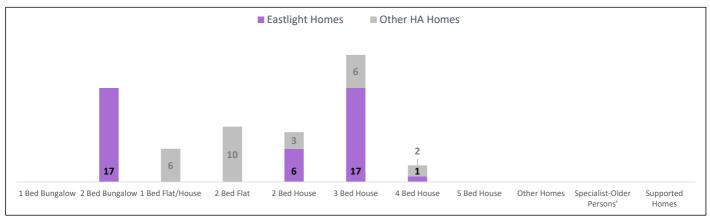


#### Rayne



#### Housing Association homes to rent in Rayne

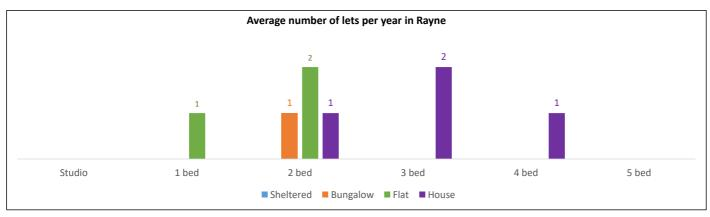
There were 68 Housing Association homes to rent in Rayne as at October 2024.



Bung	alows	Flats		Houses				Specialist -				
1 bed	2 bed	1 bed	2 bed	3 bed	2 bed	3 bed	4 bed	5 bed	older persons'	Supported	Other	TOTAL
0	17	6	10	0	9	23	3	0	0	0	0	68

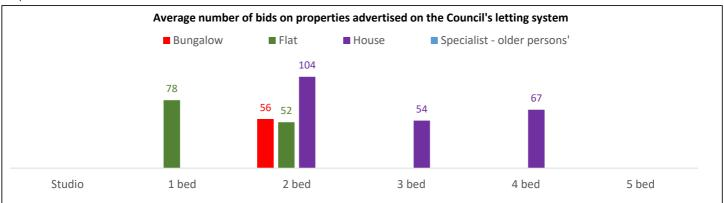
#### Lettings history in Rayne

Number of lets per year of rented housing association homes (average from May 2009 to September 2024):



#### Number of bids per property in Rayne

The average number of bids made for each property type which became available on the Council's lettings system between May 2009 and September 2024:



#### Applicants waiting for a housing association home to rent

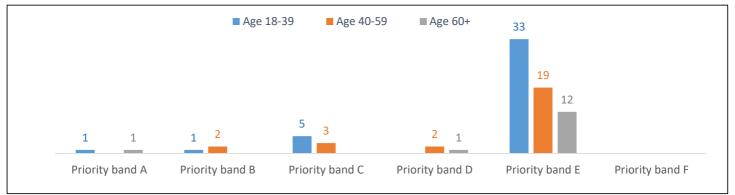
There were 22 households registered on Braintree District Council's system (Gateway to HomeChoice) waiting for housing association homes (households with a current address in the village as at October 2024):

Priority band A	Priority band B	Priority band C	Other bands D to F	
0 Applicants	0 Applicants	4 Applicants	18 Applicants	

For more information about the priority 'bands' (A to F) for housing applications, please see the guide to the data.

#### Applicants in Rayne and surrounding villages

There were 80 households registered for housing association homes with a current address in Rayne and surrounding villages (Great Notley, Panfield and Great Saling) at October 2024. These are broken down into the priority 'bands' A to F:



Priority band A	Priority band B	Priority band C	Other bands D to F		
2	3	8	67		

The property size (number of bedrooms) needed by all applicants:

	1 bed	2 bed	3 bed	4 bed	5+ bed	Total
Age 18-39	6	22	10	1	1	40
Age 40-59	8	9	6	2	1	26
Age 60+	12	2				14
Total	26	33	16	3	2	80
	1 bed	2 bed	3 bed	4 bed	5+ bed	Total
Priority band A		1	1			2
Priority band B			3			3
Priority band C	4	3	1			8
Other bands D to F	22	29	11	3	2	67
Total	26	33	16	3	2	80