

www.braintree.gov.uk/housing/housing-statnav

Key Housing Needs Statistics

Kelvedon

Snapshot: July 2023

To be read in conjunction with the
'Guide to Key Housing Needs Statistics – Larger villages'

For all sources, more detailed housing needs data and a full guide to how to read this data, please visit the Housing StatNav website.







Key Housing Needs Statistics

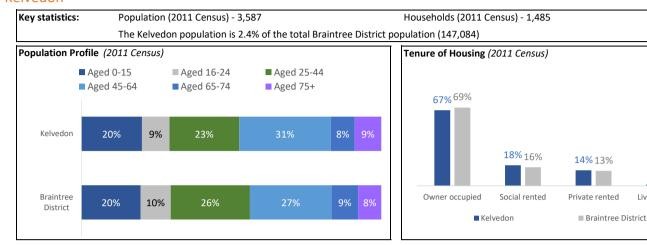
Snapshot: July 2023



1% 1%

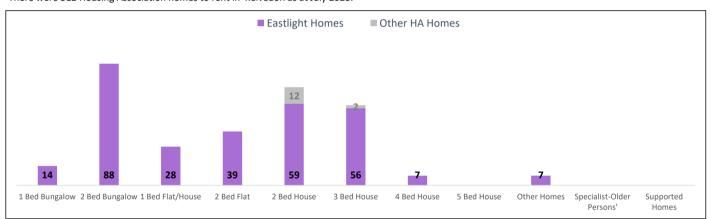
Living rent free

Kelvedon



Housing Association homes to rent in Kelvedon

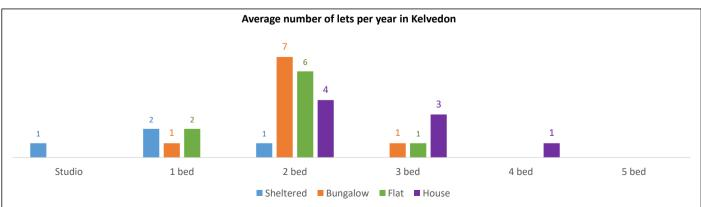
There were 312 Housing Association homes to rent in Kelvedon as at July 2023.



Bungalows		Flats		Houses				Specialist -				
1 bed	2 bed	1 bed	2 bed	3 bed	2 bed	3 bed	4 bed	5 bed	older persons'	Supported	Other	TOTAL
14	88	28	39	0	71	58	7	0	0	0	7	312

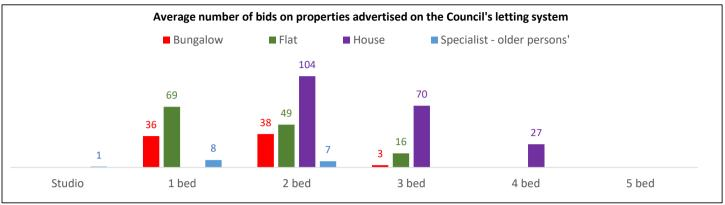
Lettings history in Kelvedon

Number of lets per year of rented housing association homes (average from May 2009 to May 2023):



Number of bids per property in Kelvedon

The average number of bids made for each property type which became available on the Council's lettings system between May 2009 and May 2023:



Applicants waiting for a housing association home to rent

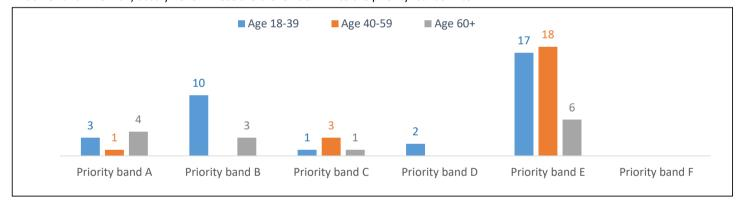
There were 46 households registered on Braintree District Council's system (Gateway to HomeChoice) waiting for housing association homes (households with a current address in the village as at July 2023):

Priority band A	Priority band B	Priority band C	Other bands D to F
5 Applicants	11 Applicants	2 Applicants	28 Applicants

For more information about the priority 'bands' (A to F) for housing applications, please see the guide to the data.

Applicants in Kelvedon and surrounding villages

There were 69 households registered for housing association homes with a current address in Kelvedon and surrounding villages (Feering, Bradwell and Rivenhall) at July 2023. These are broken down into the priority 'bands' A to F:



Priority band A	Priority band B	Priority band C	Other bands D to F
8	13	5	43

The property size (number of bedrooms) needed by all applicants:

22

Total

	1 bed	2 bed	3 bed	4 bed	5+ bed	Total
Age 18-39	3	12	15	3		33
Age 40-59	9	11	2			22
Age 60+	10	3		1		14
Total	22	26	17	4	0	69
	1 bed	2 bed	3 bed	4 bed	5+ bed	Total
Priority band A	1	3	3	1		8
Priority band B	3		7	3		13
Priority band C	4	1				5
Other than to Date 5	1.4	22	7			43
Other bands D to F	14	22	/			43

17

26