

www.braintree.gov.uk/housing/housing-statnav

Key Housing Needs Statistics

Great Saling

Snapshot: October 2024

To be read in conjunction with the
'Guide to Key Housing Needs Statistics - Villages'

For all sources, more detailed housing needs data and a full guide to how to read this data, please visit the Housing StatNav website.







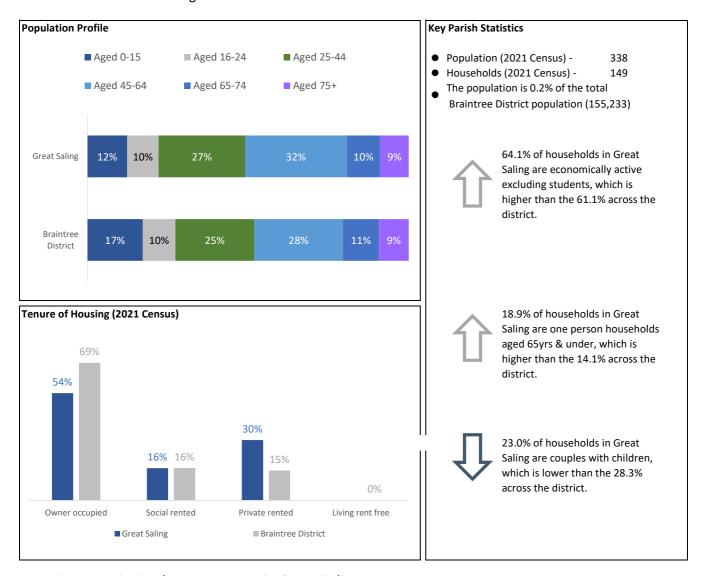
Key Housing Needs Statistics

Snapshot: October 2024

Great Saling

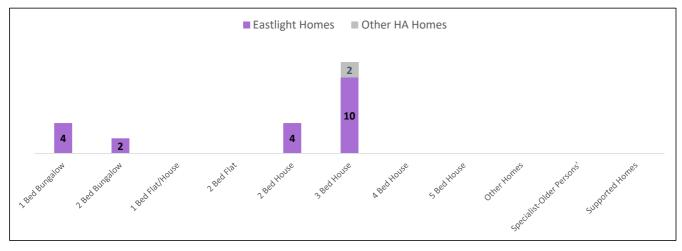
About the Parish of Great Saling



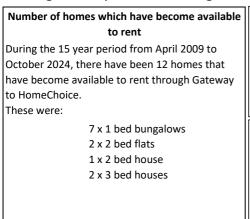


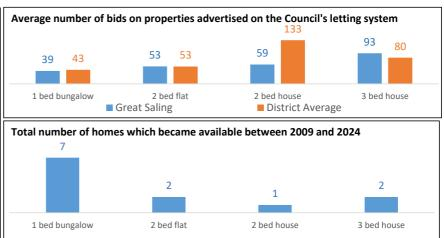
Housing Association homes to rent in Great Saling

There were 22 Housing Association homes to rent in Great Saling as at October 2024.



Lettings history in Great Saling





Applicants waiting for a housing association home to rent

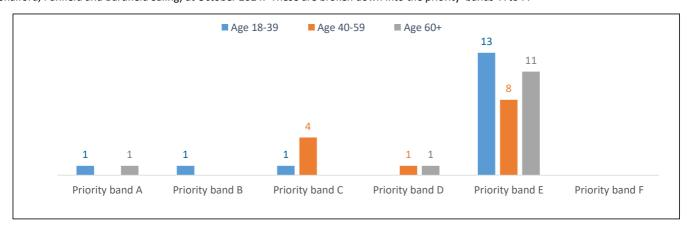
There were 7 households registered on Braintree District Council's system (Gateway to HomeChoice) waiting for housing association homes (households with a current address in the village as at October 2024):

| Priority band A Priority band B | | Priority band C | Other bands D to F | |
|---------------------------------|--------------|-----------------|--------------------|--|
| 0 Applicants | 0 Applicants | 0 Applicants | 7 Applicants | |

For more information about the priority 'bands' (A to F) for housing applications, please see the guide to the data.

Applicants in Great Saling and surrounding villages

There were 42 households registered for housing association homes with a current address in Great Saling and surrounding villages (Rayne, Shalford, Panfield and Bardfield Saling) at October 2024. These are broken down into the priority 'bands' A to F:



| Priority band A | Priority band B | Priority band C | Other bands D to F |
|-----------------|-----------------|-----------------|--------------------|
| 2 | 1 | 5 | 34 |

The property size (number of bedrooms) needed by all applicants:

| Age Group | 1 bed | 2 bed | 3 bed | 4 bed | 5+ bed | Total |
|-----------|-------|-------|-------|-------|--------|-------|
| Age 18-39 | 3 | 10 | 3 | | | 16 |
| Age 40-59 | 6 | 5 | 1 | | 1 | 13 |
| Age 60+ | 10 | 3 | | | | 13 |
| Total | 19 | 18 | 4 | 0 | 1 | 42 |

| Priority Band | 1 bed | 2 bed | 3 bed | 4 bed | 5+ bed | Total |
|--------------------|-------|-------|-------|-------|--------|-------|
| Priority band A | | 1 | 1 | | | 2 |
| Priority band B | | | 1 | | | 1 |
| Priority band C | 3 | 1 | 1 | | | 5 |
| Other bands D to F | 16 | 16 | 1 | | 1 | 34 |
| Total | 19 | 18 | 4 | 0 | 1 | 42 |